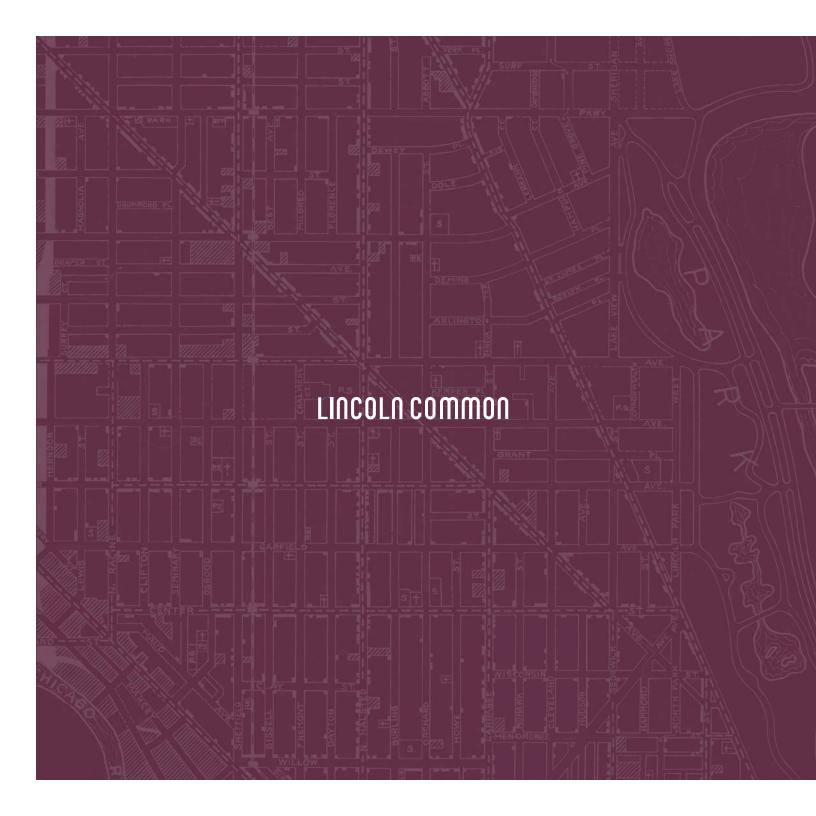
# LINCOLN COMMON





Luxury apartments
Distinguished condos
Vibrant dining and retail
Boutique office space
New public parks and plazas

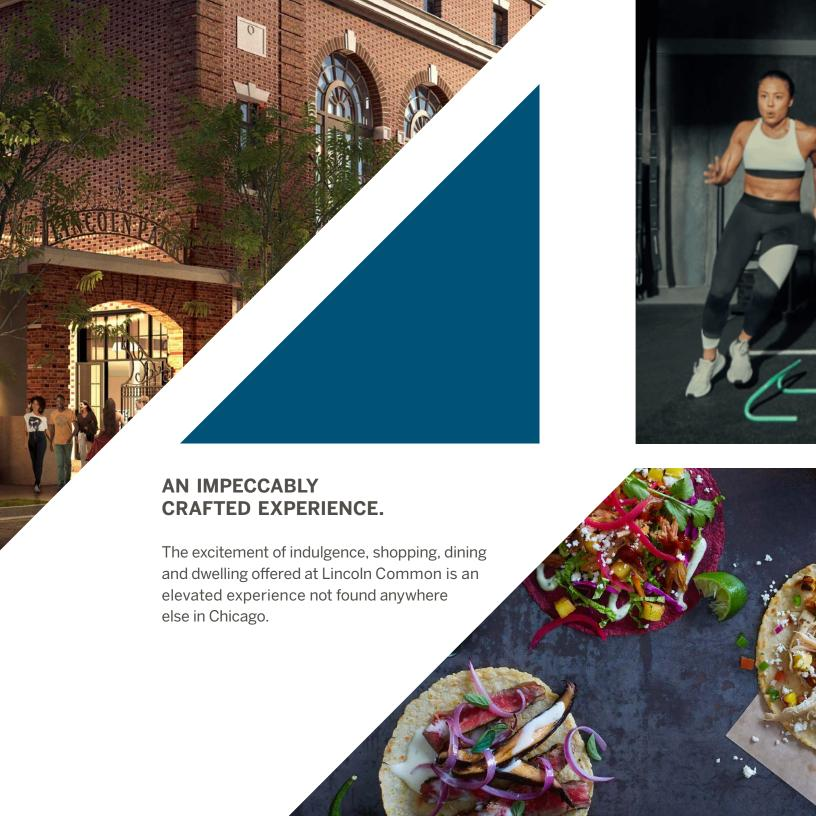
**Delivered 2019** 


THE NEW CROSSROADS OF LINCOLN PARK

Hines McCAFFERY









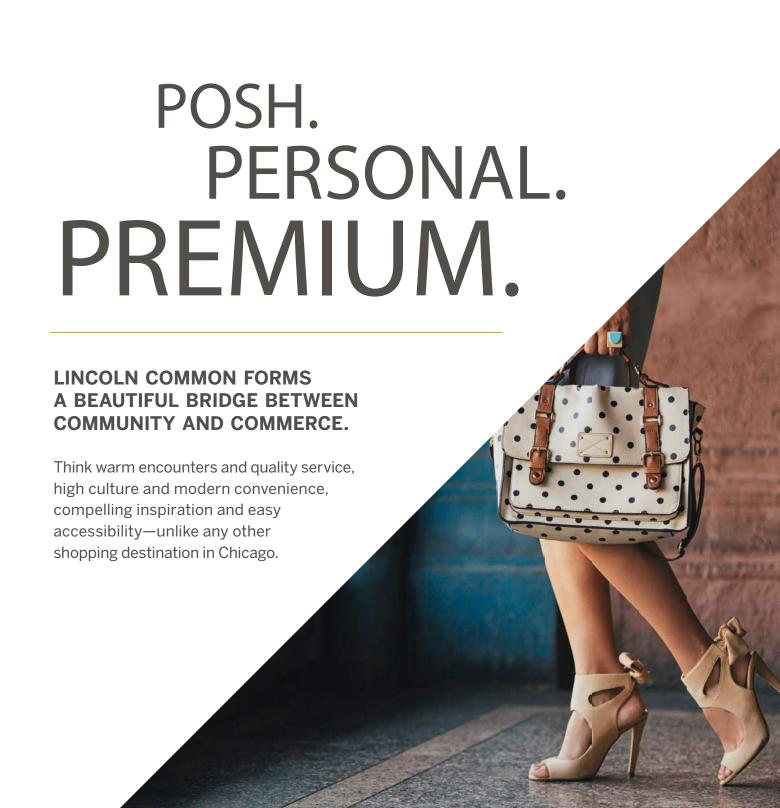


### AN ABUNDANCE OF OPTIONS.


With high-quality retail, fitness offerings, parks, chef-driven restaurant concepts, vibrant nightlife and more, there's no better hub for Chicagoans to spend their days at Lincoln Common.















\$115 MILLION SPENT ANNUALLY ON CLOTHING AND ACCESSORIES IN LINCOLN PARK.






# AUTHENTIC. ALLURING. ARTISANAL.

On special days and every day, the community gathers at the Lincoln Common table. Defined by chef-driven, singular concepts from globally inspired to locally crafted. Adventurous and bold, provocative and thrilling, on-the-go or out-for-the-night,

MEMORABLE MOMENTS ARE SERVED AT LINCOLN COMMON.









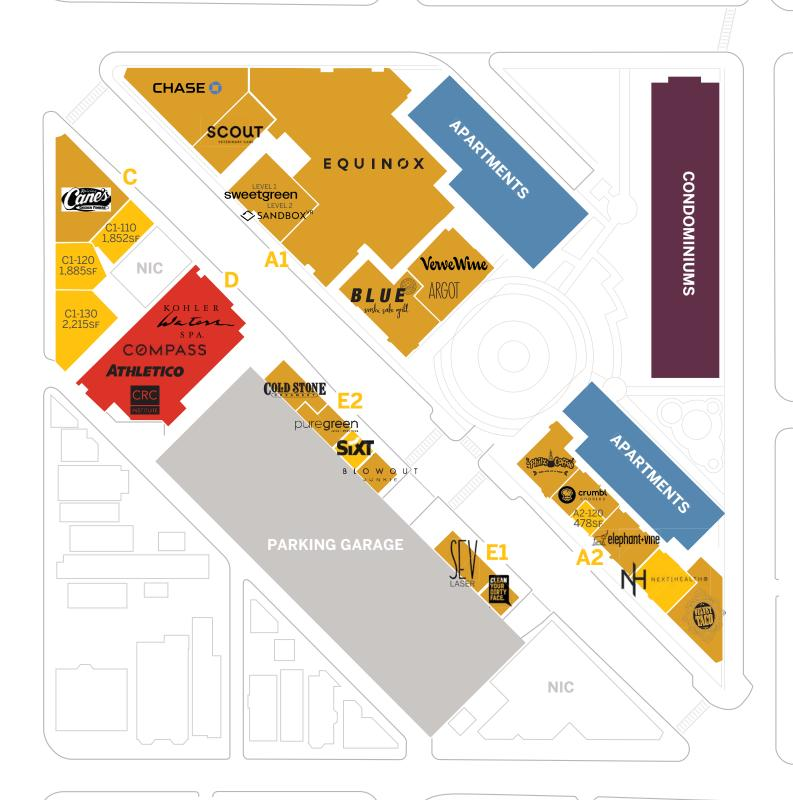
LINCOLN PARK
RESIDENTS SPEND
\$450 MILLION
ANNUALLY ON
FOOD AND
BEVERAGE IN THE
NEIGHBORHOOD.










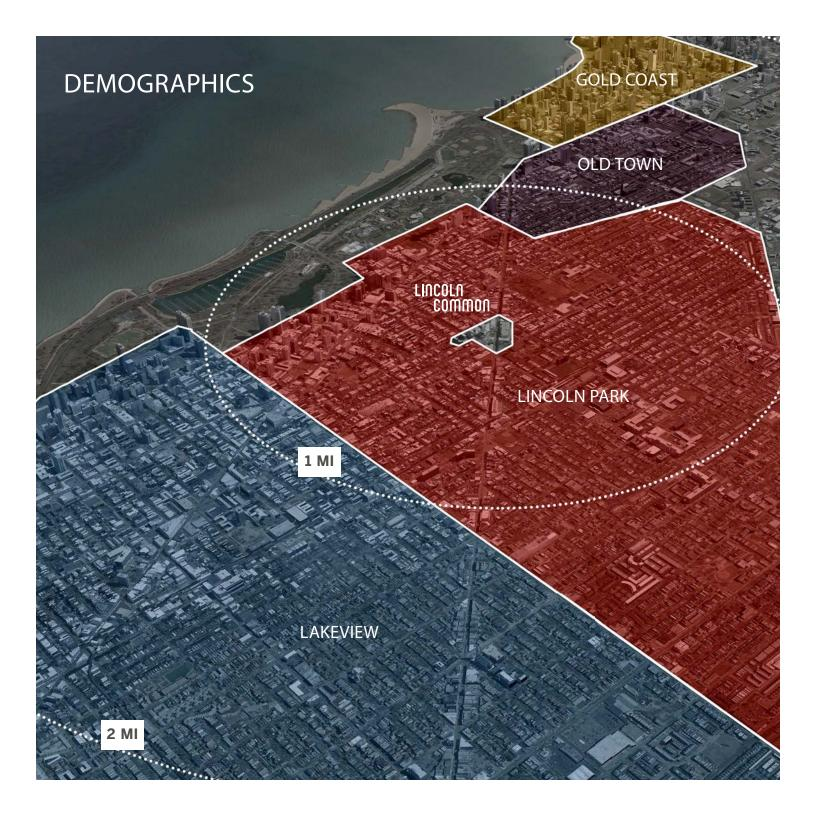




# CAPTIVE. CONNECTED. COPIOUS.

### THE SINGLE STRONGEST DEMOGRAPHIC IN THE CITY.

Budding scholars and young professionals. Upscale families and affluent empty nesters. The residents of Lincoln Park embody this eclectic and diverse neighborhood, giving rise to the urban sophistication and vibrant energy which surrounds Lincoln Common.



	LINCOLN PARK	OLD TOWN	LAKEVIEW	GOLD COAST
SIZE	2 sq mi	0.5 sq mi	2.5 sq mi	0.5 sq mi
POPULATION	55,768	17,474	78,169	34,541
DAYTIME POPULATION	51,808	15,959	71,569	45,795
HOUSEHOLDS	28,205	9,959	43,719	23,526
MEDIAN AGE	31.7	34.3	33.2	46.4
MEDIAN HOME VALUE	\$844,464	\$658,084	\$600,368	\$727,304
OWNER OCCUPIED	42.3%	40.7%	36.6%	46.8%
RENTER OCCUPIED	57.7%	59.3%	63.4%	53.2%
POP 25+ BACHELOR'S DEGREE+	47.7%	46.8%	48.1%	41.7%
INCOME				
AVERAGE HOUSEHOLD INCOME	\$171,665	\$166,963	\$152,193	\$149,961
AVERAGE DISPOSABLE INCOME	\$109,073	\$108,151	\$99,253	\$99,278
EXPENDITURES	TOTAL [PER CAPITA]	TOTAL [per capita]	TOTAL [PER CAPITA]	TOTAL [PER CAPITA]
FOOD AWAY FROM HOME	\$211мм [\$3,786]	\$73.3мм [\$4,194]	\$294 <sub>MM</sub> [\$3,756]	\$151mm [\$4,363]
FOOD AT HOME	\$278mm [\$4,986]	\$97.6мм [\$5,585]	\$385mm [\$4,928]	\$203mm [\$5,875]
ENTERTAINMENT + RECREATION	\$159мм [\$2,850]	\$54.9мм [\$3,145]	\$219мм [\$2,801]	\$118mm [\$3,408]
APPAREL + SERVICES	\$118мм [\$2,114]	\$41.2mm [\$2,360]	\$163MM [\$2,089]	\$84.2мм [\$2,438]
RACE				
WHITEALONE	84.2%	72.0%	83.4%	81.5%
BLACKALONE	3.5%	17.3%	2.7%	4.9%
ASIAN ALONE	7.3%	6.6%	7.9%	10.0%
SOME OTHER RACE	1.9%	0.8%	2.7%	1.2%
TWO OR MORE RACES	2.9%	2.6%	3.0%	2.2%
HISPANIC ORIGIN (ANY RACE)	6.8%	4.7%	9.4%	5.4%



4,000 FACULTY & STAFF


24,000 STUDENTS


More than 80% of DePaul students live in off-campus housing, meaning a steady stream of students and staff passing the intersection. colleges.niche.com

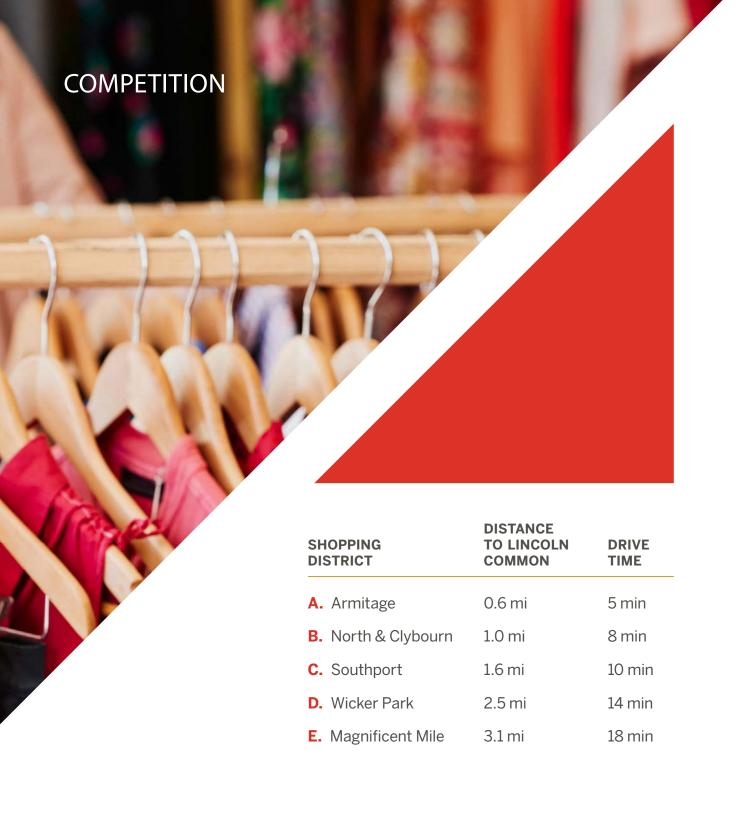
Lincoln Common is directly across Halsted Street from the DePaul School of Music's new Holtschneider Performance Center. A 185,000-square-foot building that includes teaching studios, rehearsal space, four performance spaces.

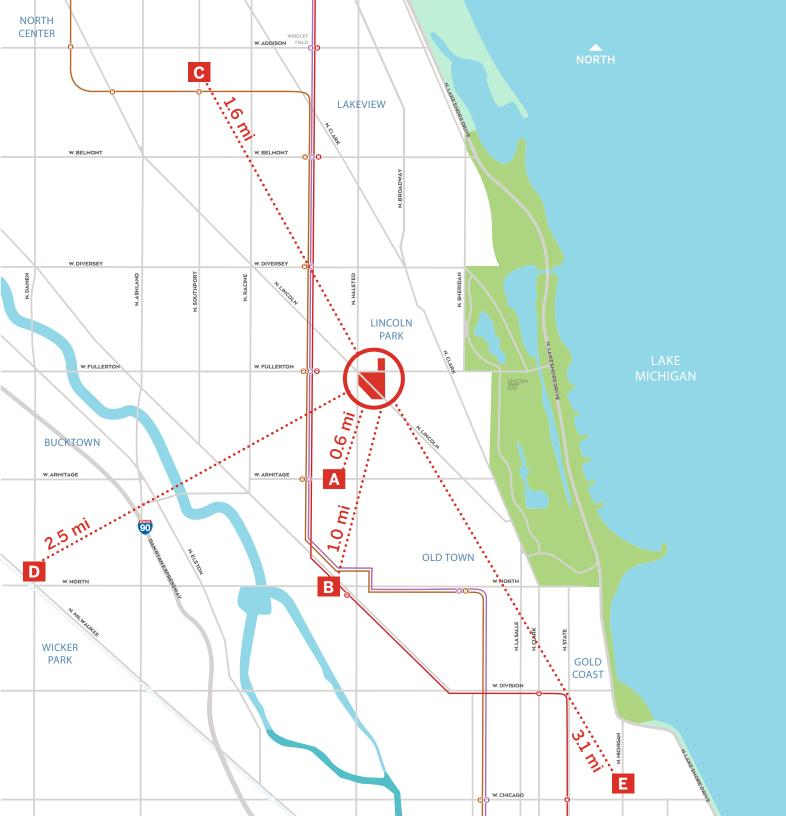








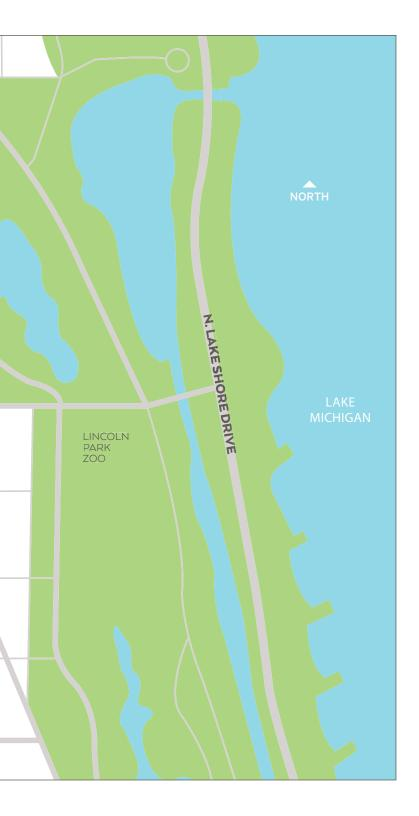












# COME ONE, COME ALL.

- Located at the intersection of Fullerton, Lincoln and Halsted
- 38,550 vehicles per day at this intersection
- 2 blocks to Fullerton CTA "L" stop Red, Purple and Brown lines
- 3 blocks to scenic lakefront park, beaches and Lincoln Park Zoo
- Less than 1 mile to Lake Shore Dr.


#### **DAILY RIDERSHIP**

#### **TRAINS**

Red Line 210,828 Brown Line 62,976

#### **BUSES**

#8 Halsted	21,064
#74 Fullerton	11,619
#22 Clark	15,969
#36 Broadway	11,606
#37 Sedgwick	1.462



## BRING YOUR BUSINESS TO THE NEW CROSSROADS OF LINCOLN PARK

#### **ANDREW MACAFEE**

amacafee@mccafferyinc.com 312-784-2844

# LINCOLN COMMON

LINCOLNCOMMON.COM



©2022 McCAFFERY BROKERAGE, LLC. ALL RIGHTS RESERVED.